

OUTDOOR KITCHENS OF DISTINCTION

Gasmate

e)



CABINEX® OF DISTINCTION

FEATURES MODULAR SYS BBQ SPECIFIC MODULES CABINETRY & CONFIGURATIO GET IN TOUCH

STEM 6
ATIONS 8
BENCHTOPS12
ON GALLERY 14
Ч



SINK

Our Cabinex[™] matte black stainless steel sink is robust yet stylish. Features a convenient drainer and basket waste plug.

.IIII.





ADJUSTABLE FEET

Adjustable feet on all cabinets mean that levelling your outdoor kitchen is simple and easy, along with being very forgiving of any uneven surfaces.

DESIGN YOUR DREAM OUTDOOR KITCHEN WITH CABINEX°



Pick the BBQ that suits your cooking style - it's the centrepiece of your outdoor kitchen.



Build your layout with modular cabinets: Fit up to two single or one double module on either side of the BBQ. Choose from storage, sink, or fridge modules.



Complete the look with premium cabinetry and sleek porcelain benchtops, including elegant waterfall ends for a seamless, modern finish. Choose from our curated range of colours to suit your style





We'll guide you through the entire journey from finalising your design, to ordering, right through to professional installation.

WATERFALL END



GASMATE GALAXY BLACK 6 BURNER BUILT-IN GAS BBQ Model No. BQ193BF

Model No. DQ155DI	
Ignition	Electric
Number of Burners	6
Total MJ/h Rating	97 MJ/h
Cooking Surface Finish	Enamel coated cast iron grill + hot plate
Total Cooking Area (mm)	960 W x 420 D
Side Burner	No
Rear Burner	Yes
Dimensions (mm)	1105 W x 685 D x 565 H



NOVA GRAPHITE 6 BURNER CLASSIC BUILT-IN BBQ Model No. BQ2090B

Igni	ition
Nun	nber of Burners
Tota	al MJ/h Rating
Coc	oking Surface Finish
Tota	al Cooking Area (mm)
Side	e Burner
Rea	ar Burner
Dim	iensions (mm)



GASMATE PHOENIX 4 BURNER DROP-IN BBQ Model No. BQ2047BL

(Accessory)
Electric
4
54 MJ/h
Satin enamel coated cast iron grill & hotplate
634 W x 427 D
933 W x 609 D x 265 H



GALAXY GEN2 6 BURNER BUILT-IN BBQ WITH SIDE BURNER Model No. BQ19BF

Model No. BQ19BF	
Ignition	Electric
Number of Burners	6
Total MJ/h Rating	114 MJ/h
Cooking Surface Finish	Enamel coated cast iron grill + hot plate
Total Cooking Area (mm)	960 W x 420 D
Side Burner	Yes
Rear Burner	Yes
Dimensions (mm)	1470 W x 685 D x 565 H



Electric
6
100 MJ/h
Enamel coated cast iron grill + hot plate
960 W x 420 D
Yes
Yes
1470 W x 685 D x 545 H



GASMATE PHOENIX 4 BURNER DROP-IN BBQ HOOD KIT Model No. BQ2047BLHD (Accessory)

BARBECUE



NOVA GRAPHITE 6 BURNER CLASSIC BUILT-IN BBQ Model No. BQ2090B



GALAXY GEN2 GRAPHITE 6 BURNER CLASSIC BUILT-IN BBQ Model No. BQ193BF



GALAXY GEN2 6 BURNER BUILT-IN BBQ WITH SIDE BURNER Model No. BQ198F



+

GASMATE PHOENIX 4 BURNER DROP-IN BBQ Model No. BQ2047BL

COMPATIBLE BARBECUE MODULES



NOVA GRAPHITE 6 BURNER CABINET 1530 W x 930 - 950 H x 730D (mm) Model No. BBM1530

NOVA GRAPHITE 6 BURNER CABINET 1165 W x 930 - 950 H x 730 D (mm) Model No. BBM1260



GALAXY BLACK 6 BURNER BBQ CABINET 1530 W x 930 - 950 H x 730 D (mm) Model No. BBM1530



PHOENIX 4 BURNER BBQ CABINET 1165 W x 930 - 950 H x 730 D (mm) Model No. BBM1165

FRIDGES & COMPATIBLE FRIDGE MODULES



GASMATE PREMIUM SI SINGLE DOOR BAR 55 FRIDGE 97L 73 Model No. BFR1088 Mod

SINGLE FRIDGE CABINET 550 W x 930 - 950 H x 730 D (mm) Model No. SFM550





GASMATE PREMIUM DOUBLE DOOR BAR FRIDGE 187L MODEL NO. BFR2088

DOUBLE FRIDGE CABINET 960 W x 930 - 950 H x 730 D (mm) Model No. DFM960

MIXER TAPS



Model No. AY56B18YC



GOOSENECK MIXER TAP Matte Black Model No. AQ56B16CB



CABINETRY MODULES



SINGLE STORAGE 550 W x 930 - 950 H x 730 D (mm) Model No. SDM950



DOUBLE STORAGE 960 W x 930 - 950 H x 730 D (mm) Model No. DDM960



SINGLE 3 DRAWER 550 W x 930 - 950 H x 730 D (mm) Model No. DSRM550

DOUBLE 3 DRAWER 960 W x 930 - 950 H x 730 D (mm) Model No. DDRM960






SINGLE SINK CABINET 550 W x 930 - 950 H x 730 D (mm) Model No. SSM550



DOUBLE SINK CABINET 960 W x 930 - 950 H x 730 D (mm) Model No. DSM960

CABINETRY COLOURWAYS



Compact laminate cabinetry provides a durable, low-maintenance finish with a sleek, contemporary design that enhances any outdoor alfresco space. It is 100% waterproof, scratch-resistant, and stain-resistant.



Our range of prefabricated porcelain benchtops and waterfall ends offers the ultimate outdoor kitchen surface—combining superior durability with a sleek, stylish finish. Designed for New Zealand's climate, these benchtops are UV-resistant, as well as heat, scratch, and stain-resistant. All benchtops and waterfall ends come standard in a 60mm thickness, adding a bold, modern profile that elevates any outdoor space.



BENCHTOP COLOURWAYS

CONFIGURE WITH MODULAR PRECISION

Browse different configuration options and see the kitchens come to life in 3D, right in your own space. Just scan the QR code with your smartphone and follow the link.



0

1835mm -

– 1165mm

60mm

GASMATE PHOENIX

FEATURING PHOENIX BBQ HOOD AND SINGLE FRIDGE From \$11,999





ADDITIONAL COLOURWAYS



60mm

GASMATE PHOENIX

FEATURING PHOENIX BBQ HOOD AND SINGLE STORAGE x2 From \$13,299





ADDITIONAL COLOURWAYS



GASMATE NOVA FEATURING SINGLE STORAGE x2 From \$13,899



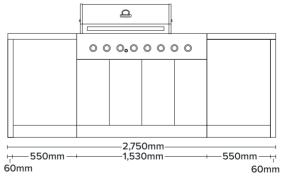


ADDITIONAL COLOURWAYS



*Configuration also avaible with Galaxy Gen 2 (BQ19BR)





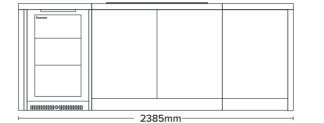


GASMATE PHOENIX

FEATURING CABINEX SINGLE FRIDGE AND STORAGE From \$13,499







-1165mm-

60mm

ADDITIONAL COLOURWAYS



60mm

GASMATE PHOENIX

FEATURING SINGLE FRIDGE AND SINGLE STORAGE From \$14,499





ADDITIONAL COLOURWAYS

GASMATE NOVA

From \$15,799



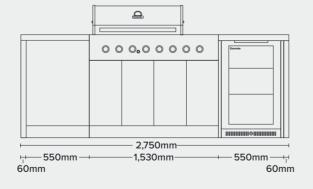
FEATURING SINGLE FRIDGE AND SINGLE SINK

GASMATE NOVA

FEATURING SINGLE STORAGE AND FRIDGE From \$14,899







ADDITIONAL COLOURWAYS

*Configuration also avaible with Galaxy Gen2 (BQ19BR)



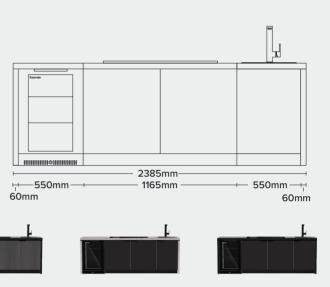


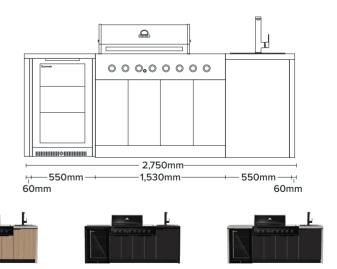
ADDITIONAL COLOURWAYS



*Configuration also avaible with Gasmate Galaxy Gen2 BBQ (BQ19BR)

CONFIGURATION GALLERY CABINEXTM /



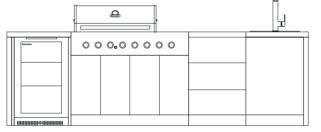


GASMATE NOVA

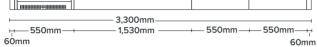
FEATURING SINGLE FRIDGE, SINGLE 3 DRAWER AND SINGLE SINK From \$18,999







ADDITIONAL COLOURWAYS





*Configuration also avaible with Galaxy Gen2 (BQ19BR)

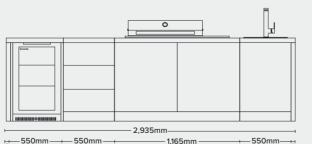
GASMATE PHOENIX

FEATURING PHOENIX BBQ HOOD, SINGLE FRIDGE, SINGLE 3 DRAWER AND SINGLE SINK From \$18,798



ADDITIONAL COLOURWAYS





. 60mm

— 1,165mm —



GASMATE NOVA

FEATURING PHOENIX BBQ HOOD, DOUBLE FRIDGE, SINGLE 3 DRAWER AND SINGLE SINK From \$20,199



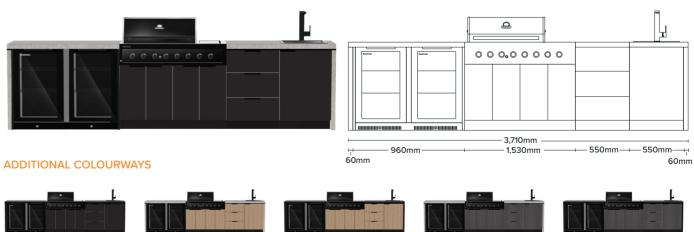


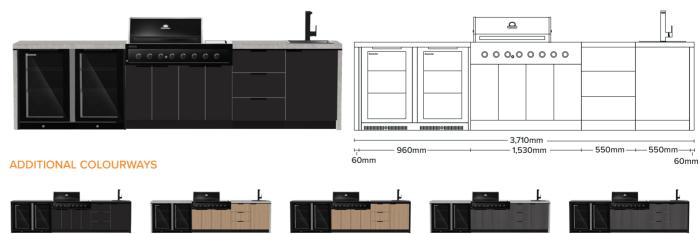


GASMATE NOVA

FEATURING SINGLE SINK, SINGLE 3 DRAWER, AND DOUBLE FRIDGE From \$20,799







*Configuration also avaible with Galaxy Gen2 (BQ19BR)

GASMATE PHOENIX

FEATURING PHOENIX BBQ HOOD, DOUBLE 3 DRAWER AND DOUBLE FRIDGE From \$18,299





FEATURING DOUBLE STORAGE AND DOUBLE FRIDGE From \$17,299





ADDITIONAL COLOURWAYS



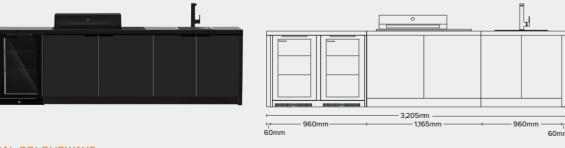
*Configuration also avaible with Galaxy Gen2 (BQ19BR)

GASMATE PHOENIX

FEATURING PHOENIX BBQ HOOD, DOUBLE FRIDGE AND DOUBLE SINK From \$18,099



ADDITIONAL COLOURWAYS



. ⊢ 60mm

— 960mm

- 3205mm

1165mm

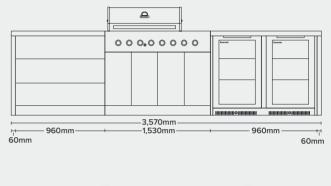
-960mm

60mm

ADDITIONAL COLOURWAYS









GET IN TOUCH

Our team is here to make the process easy from start to finish helping you create a space that suits your lifestyle and vision. From selecting the right layout and colour options to choosing cabinetry, refrigeration, sink solutions, and a BBQ that fits your needs, we'll guide you every step of the way. With a focus on quality finishes and a smooth installation, we're here to help bring it all together.

Phone: 0800 161 161 Email: sales@aber.co.nz













Product specifications are at date of publication and are subject to change without notice.

Cabinex products are distributed by Aber Holdings Ltd T/A Aber Living 17 Mainstreet Place, Te Rapa Hamilton 3200 Free Phone: 0800 161 161 Email: sales@aber.co.nz www.aberliving.co.nz